Flammable Safety





Quik chek. Help protect your customer's facility and worker safety, and the environment. With Justrite's help make sure your customers have the right equipment to comply with applicable codes and regulations

Ask Questions:

1) Where are flammable liquids received, stored, and used?

• Are chemicals, solvents or fuels being used in different areas? 2) Ask to visit those areas.

	STEP 4 The Problem
	Fire Code Violation
iched?	Cabinet Certification Voided
abinet?	Cabinet Certification Voided
the cabinet?	Safety Code Violation

STEP 5 **The Solution**

Will need new safety cabinet Will need new safety cabinet Will need new safety cabinet May need additional safety cabinets



OVER





A) Request a copy of Justrite's free "RedBook" with answers to many of the issues identified on this chart, or...

B) Contact Justrite Customer Service to schedule a free facility "STUD-E" survey with a Justrite Safety Specialist: (800)798-9250. Justrite's regional specialists are knowledgeable and experienced in working with distributor salespeople to visit end-user customers and identify these and other conditions, and find the right solutions for a safe work environment.

Doors don't latch closed? Holes drilled into cabinet or screws attac Padlock hasp has been added to the cal Cans and liquids stacked on or around t

125

Ask Questions

STE

Check for These

STEP 2

Find These

Flammable Safety

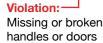
Cabinets

(May be in a variety of sizes & colors)

Violation: Padlock hasps or brackets screwed to cabinet

Violation: Flammable items stored outside a cabinet

Violation:





STEP 2

Find These

Metal & **Plastic Drums** Typically 55, 30 or 5 gallon (200, 110, or 19 liter)



Fuel and

Solvent Cans

Cleaning Rags

& Applicators



Drums sitting open without a lid

STEP

Check for These

Drum sitting directly on the ground floor

Drums sitting on wooden transport pallets

Violation No ground spill protection



Violation: Not compliant spill pallet

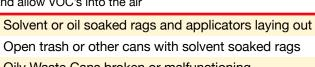
Violation:

Plastic gas cans and any cans not labeled "Safety Can" Open containers of flammable liquids



Violation: -Open containers are not approved and allow VOC's into the air





Oily Waste Cans broken or malfunctioning



Violation: Fluid soaked rags are a fire hazard



Not approved "Safety Cans"

Violation: Fluid soaked wipes in open trash cans



Violation: Inoperable oily waste cans





Replace with approved "Safety Cans"

STEP

May need compliant spill pallets

May need compliant spill pallets

The Solution

Approved safety cans, plunger cans or benchtop solvent cans

Provide approved oily waste cans

Provide approved oily waste cans

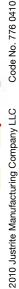
Replace with new oily waste can



OSHA and Fire Code Violation **OSHA** and Fire Code Violation **OSHA** and Fire Code Violation





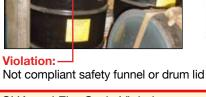




Rapid solutions are easily available to keep your customers in compliance with national and local fire, safety and environmental codes: A) Request a copy of Justrite's free "RedBook" with answers to many of the issues identified on this chart, or...

B) Contact Justrite Customer Service to schedule a free facility "STUD-E" survey with a Justrite Safety Specialist: (800)798-9250. Justrite's regional specialists are knowledgeable and experienced in working with distributor salespeople to visit end-user customers and identify these and other conditions, and find the right solutions for a safe work environment.

OSHA and Fire Code Violation **OSHA** and Fire Code Violation



STEP 4

The Problem

EPA Violation

EPA Violation

EPA Violation









